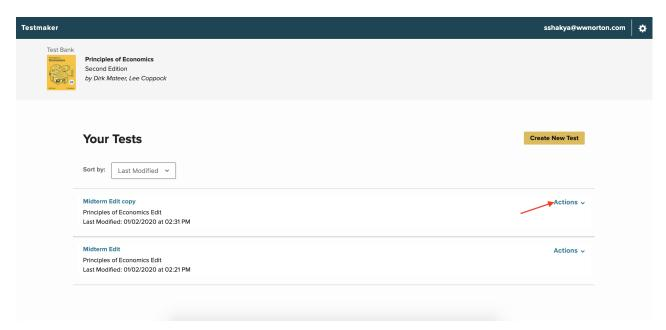
## Deleting a Test

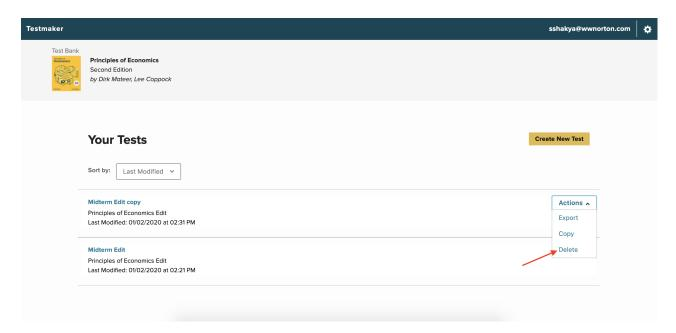
Last Modified on 08/07/2020 12:01 pm EDT

You can delete tests from Norton Testmaker. Keep in mind that **deleting a test is a permanent action**.

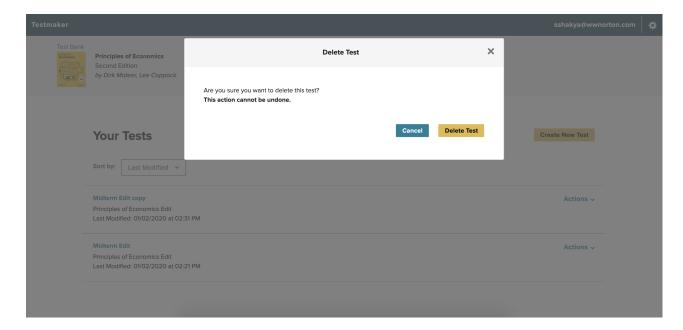
1. In the "Your Tests" screen, click the "Action" dropdown corresponding to the test that you want to delete.



2. Select "Delete" from the dropdown.



3. The "Delete Test" prompt will be presented.



4. Click the "Delete Test" button to confirm. The test will be permanently deleted from "Your Tests."

